design FLAMINIA DESIGN TEAM

2004

DP481 Dip 62

Countertop - wall hung single-hole basin 62 cm with tap ledge

• WITH OVERFLOW • ARRANGED FOR THREE HOLES TAP

Complements: FORTY6 shelf (F6DP)

BOX wall hung vanity units depth 50 cm CUBIKA wall hung vanity units depth 50 cm Line taps basin: ONE - NOKÉ - FOLD - X1 Line accessories: TWO - HOOP - NOKÉ - FOLD

Technical (

Chrome siphon (SIFL/CR) - Telescopic chrome siphon (SIFL066)

accessories: Stop & Go drain (PLSG)

CERAMIC Stop & Go drain (PLCE)
Two piece set chrome tap filters (RF026)

Fixing kit for wall (9002)

Package dim

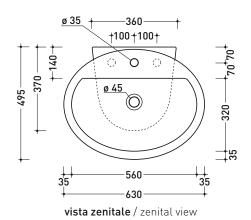
63 x 23 x 50 cm

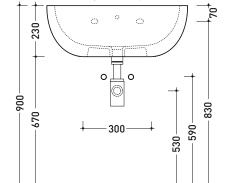
Weight 22 kg

Pz. Pallet nº 1'



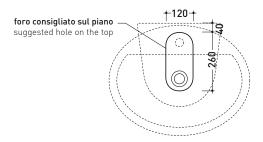
((



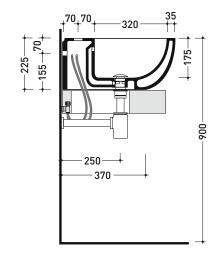


200

vista frontale / frontal view



vista zenitale / zenital view



 $\textbf{sezione longitudinale} \, / \, \texttt{section}$

Please consider a 2% tolerance on indicated measurements

CERAMICA: glossy finish



sizes in mm



